

Hosted by **AUTOCENE**

October 2023

MART Brokerage Application Instructions

User Guide for VMS Vendor Portal Registration

Prepared For:

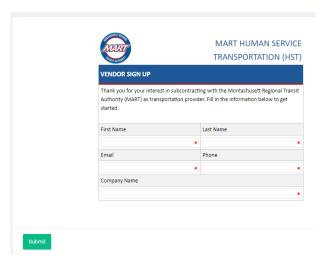
Montachusett Regional Transit Authority

Table of Contents

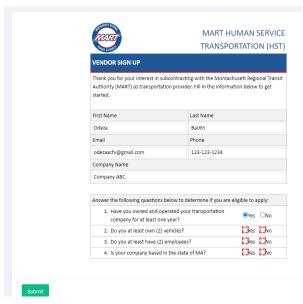
Registration	3
Contact Information	9

REGISTRATION

1. Go to the MART VMS Vendor Sign Up Page

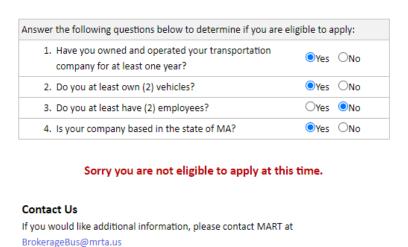


- 2. Enter your **first name**, **last name**, **accessible work email**, **phone number**, and **company name**
- 3. After entering the information from the previous step, the following **eligibility questions** will show:



• To be eligible, you must respond "yes" to all questions. Or, if you answer "no" to question 4, you must answer "yes" to question 4a.

- After you answer the questions, your eligibility results will show.
 - If you are ineligible, the following section will show:

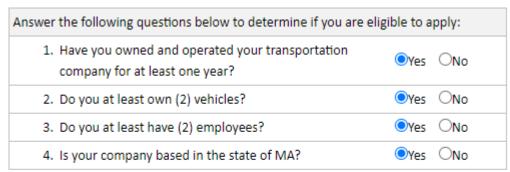


You can also use the space below to describe any questions or concerns you might have and a MART representative will contact you.



You can use this section to send a message to MART. Type your message on the box and click "Submit" to send your message.

o If you are eligible, the following eligibility confirmation will show:



You are eligible to apply.

To access the application, submit to create an account.

• Click "**Submit**" to register on the MART VMS platform. When the submission is complete, you will see the following confirmation:

Thank you! Your form has been submitted.

- 4. Shortly after submitting, you **should receive an email** at the email address you supplied in the sign-up form. In this email, you should find:
 - a. the link to finish your registration on the MART VMS platform,
 - b. your login (which is your email), and
 - c. the **one-time reset code** for setting up the password for your new VMS account.

MART Account Setup Inbox x



autocene.mart@gmail.com

to me

Welcome to the MART VMS, Odeza Bactin!

Thank you for signing up. Please verify your email address by clicking the link below:

Click here to complete your Registration

Use the information below to complete your registration:

Login: odezaacfv@gmail.com

Reset Code: 8301

Thank you,

Contracts Department MART Brokerage



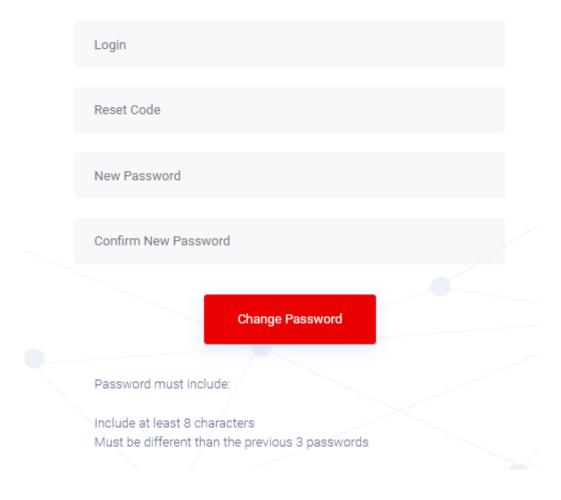
Montachusett Regional Transit Authority 100 Main Street, Fitchburg, MA 01420 Compliance@mrta.us hstrides.mrta.us

IMPORTANT: If you do not get the MART Account Setup email within 10 minutes, please check your spam or junk folder. If it is not there, contact <u>Autocene</u> about your MART VMS account.

5. Click **the link** provided in the email. You will then be directed to the password setup page:



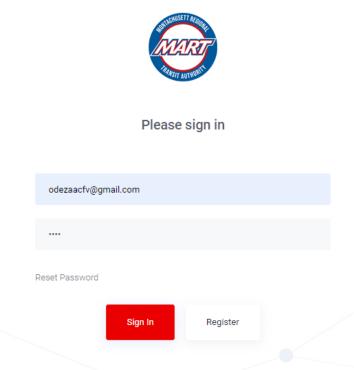
Change Password



- 6. Enter the following information:
 - a. Login = Email address you entered in the sign-up form
 - b. **Reset Code** = One-time reset code found in the email
 - c. New Password = your desired password
 - d. Confirm New Password = Re-enter your password

IMPORTANT: Please ensure that the password has at least eight (8) characters.

7. To proceed, click "**Change Password**". You will then be redirected to the <u>MART VMS</u> <u>Login screen</u>.



8. Enter your **Login** (email address you entered in the sign-up form) and the **Password** you just created. Click "**Sign In**". You can use the "**Save Password**" feature in the browser you are using to remember your password for the MART VMS platform.

9. After signing in, you will be directed to the home page.



This is where you will find all the modules of the VMS platform that you are required to use as a MART Vendor. As the first step after signing up, you must complete your Company Profile.

IMPORTANT: You must complete your company profile in order to access the MART Transportation Provider Application.

CONTACT INFORMATION

For any technical questions or issues regarding the MART VMS, please reach out to the following:

USA

2010 Crow Canyon Pl. Suite 100 San Ramon, CA 94583 1.925.264.0045 mart@autocene.com